BLF981; BLF981S

Power LDMOS transistor Rev. 1 — 10 January 2025

Product profile 1.

1.1 General description

A 170 W LDMOS transistor for broadcast, ISM, avionics and non-cellular communications applications. The excellent ruggedness of this device makes it ideal for digital and analog transmitter applications in the frequency range from HF to 1400 MHz.

Table 1. **Application information**

Test signal	f	V _{DS}	PL	G _p	η D
	(MHz)	(V)	(W)	(dB)	(%)
pulsed RF	700	50	170	24	71

1.2 Features and benefits

- Designed for broadband operation
- High efficiency
- Integrated dual sided ESD protection
- Excellent ruggedness
- High power gain
- Excellent reliability
- Easy power control
- Excellent stability
- For RoHS compliance see the product details on the Ampleon website

1.3 Applications

- Broadcast transmitter applications
- Industrial, scientific and medical applications
- Avionics applications up to 1400 MHz
- Non-cellular communications applications

2. Pinning information

Table 2.	Pinning			
Pin	Description		Simplified outline	Graphic symbol
BLF981 (S	SOT467C)			
1	drain			
2	gate		1	
3	source	[1]	3	2 ≁
			2	3
				amp01464
BLF981S	(SOT467B)		I	
1	drain			
2	gate			
3	source	<u>[1]</u>	- 3	2 +
				3
			2	amp01464
			1	

[1] Connected to flange.

3. Ordering information

Table 3.Ordering information

Package name	Orderable part number	12NC	3 1 1 1	Min. orderable quantity (pieces)
SOT467C	BLF981U	934961037112	Tray; 20-fold; non-dry pack	60
SOT467B	BLF981SU	934961038112	Tray; 20-fold; non-dry pack	60

4. Limiting values

Table 4. Limiting values

In accordance with the Absolute Maximum Rating System (IEC 60134).

Symbol	Parameter	Conditions	Min	Max	Unit
V _{DS}	drain-source voltage		-	108	V
V _{GS}	gate-source voltage		-6	+11	V
T _{stg}	storage temperature		-65	+150	°C
Tj	junction temperature	<u>[1]</u>	-	225	°C

[1] Continuous use at maximum temperature will affect the reliability, for details refer to the online MTF calculator.

5. Thermal characteristics

Table 5.	Thermal characteristics					
Symbol	Parameter	Conditions	Тур	Unit		
R _{th(j-c)}	thermal resistance from junction to case	T _{case} = 60 °C; V _{DS} = 50 V; P _L = 170 W	0.61	K/W		

6. Characteristics

Table 6. DC characteristics

 $T_i = 25 \ ^{\circ}C$; unless otherwise specified.

Symbol	Parameter	Conditions	Min	Тур	Max	Unit
V _{(BR)DSS}	drain-source breakdown voltage	V _{GS} = 0 V; I _D = 1.11 mA	108	-	-	V
V _{GS(th)}	gate-source threshold voltage	V _{DS} = 10 V; I _D = 111 mA	1.5	2.0	2.5	V
V _{GSq}	gate-source quiescent voltage	V _{DS} = 50 V; I _D = 25 mA	1.5	1.9	2.5	V
I _{DSS}	drain leakage current	V _{GS} = 0 V; V _{DS} = 50 V	-	-	1.4	μA
I _{DSX}	drain cut-off current	$V_{GS} = V_{GS(th)} + 3.75 \text{ V};$ $V_{DS} = 10 \text{ V}$	-	20	-	A
I _{GSS}	gate leakage current	V _{GS} = 11 V; V _{DS} = 0 V	-	-	140	nA
R _{DS(on)}	drain-source on-state resistance	$V_{GS} = V_{GS(th)} + 3.75 V;$ I _D = 3.885 A	-	0.19	-	Ω

Table 7.AC characteristics

 $T_i = 25 \ \mathcal{C}$; unless otherwise specified.

Symbol	Parameter	Conditions	Min	Тур	Max	Unit
C _{rs}	feedback capacitance	V _{GS} = 0 V; V _{DS} = 50 V; f = 1 MHz	-	0.43	-	pF
C _{iss}	input capacitance	V _{GS} = 0 V; V _{DS} = 50 V; f = 1 MHz	-	111	-	pF
C _{oss}	output capacitance	V_{GS} = 0 V; V_{DS} = 50 V; f = 1 MHz	-	31.9	-	pF

Power LDMOS transistor

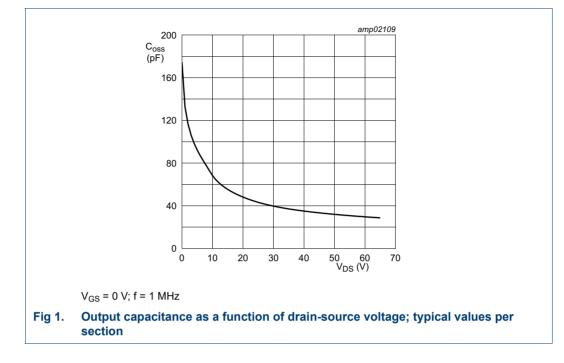


Table 8. RF characteristics

Test signal: pulsed RF: $t_p = 100 \ \mu s$; $\delta = 10 \ \%$; $f = 700 \ MHZ$; RF performance at $V_{DS} = 50 \ V$; $I_{Dg} = 25 \ mA$; $T_{case} = 25 \ ^{\circ}C$; unless otherwise specified; in a class-AB production test circuit.

Symbol	Parameter	Conditions	Min	Тур	Max	Unit
G _p	power gain	P _L = 170 W	22.5	24	-	dB
RL _{in}	input return loss	P _L = 170 W	-	-13	-8	dB
η _D	drain efficiency	P _L = 170 W	67	71	-	%

7. Test information

7.1 Ruggedness in class-AB operation

The BLF981 and BLF981S are capable of withstanding a load mismatch corresponding to VSWR = 40 : 1 through all phases under the following conditions: V_{DS} = 50 V; I_{Dg} = 50 mA; P_L = 170 W; f = 700 MHz; pulsed CW (t_p = 100 µs; δ = 10 %).

Power LDMOS transistor

7.2 Test circuit

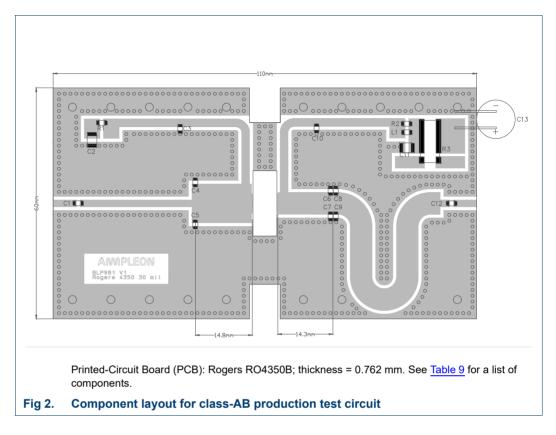


Table 9. List of components For test circuit see Figure 2

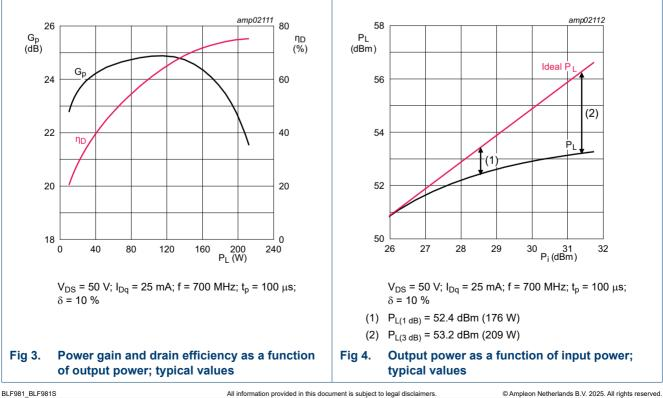
Component	Description	Value	Remarks
C1	multilayer ceramic chip capacitor	10 pF	[1] [2]
C3, C12	multilayer ceramic chip capacitor	30 pF	[1] [2]
C4, C5	multilayer ceramic chip capacitor	22 pF	[1] [2]
C6, C7	multilayer ceramic chip capacitor	6.8 pF	[1] [2]
C8, C9	multilayer ceramic chip capacitor	10 pF	[1] [2]
C10	multilayer ceramic chip capacitor	47 pF	[1] [2]
C2, C11	multilayer ceramic chip capacitor	4.7 μF	100 V
C13	electrolytic capacitor	470 μF	64 V
R1	chip resistor	9.1 Ω	SMD 1206
R2	chip resistor	4.7 Ω	SMD 1206
R3	shunt resistor	10 mΩ	
L1	inductor	9 nH	Coilcraft 1508-9N0GLB

[1] American Technical Ceramics type 800A or capacitor of same quality

[2] Vertical mounted

7.3 Graphical data

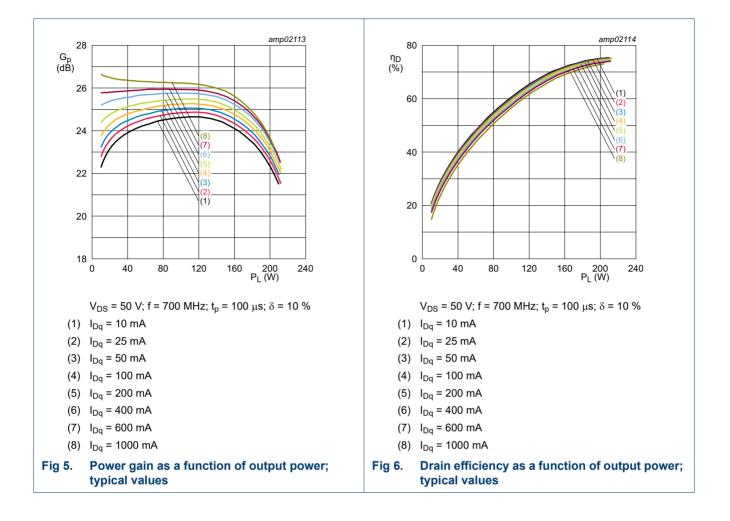
7.3.1 Pulsed CW performance measured in production RF test circuit



AMPLEON

BLF981; BLF981S

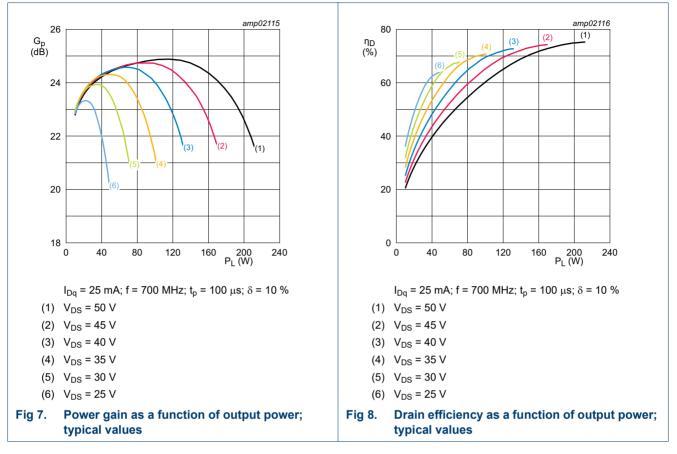
Power LDMOS transistor



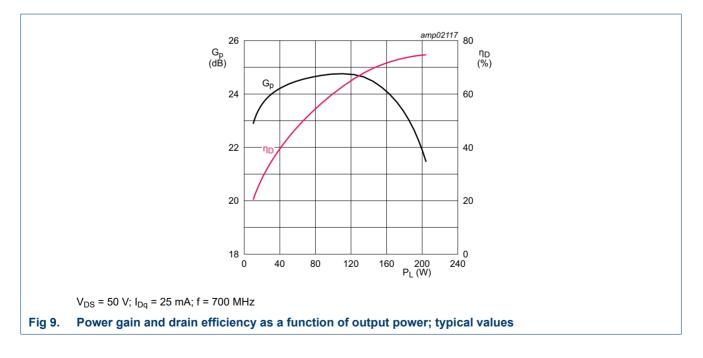
AMPLEON

BLF981; BLF981S

Power LDMOS transistor



7.3.2 CW performance measured in production RF test circuit



BLF981; BLF981S

Power LDMOS transistor

8. Package outline

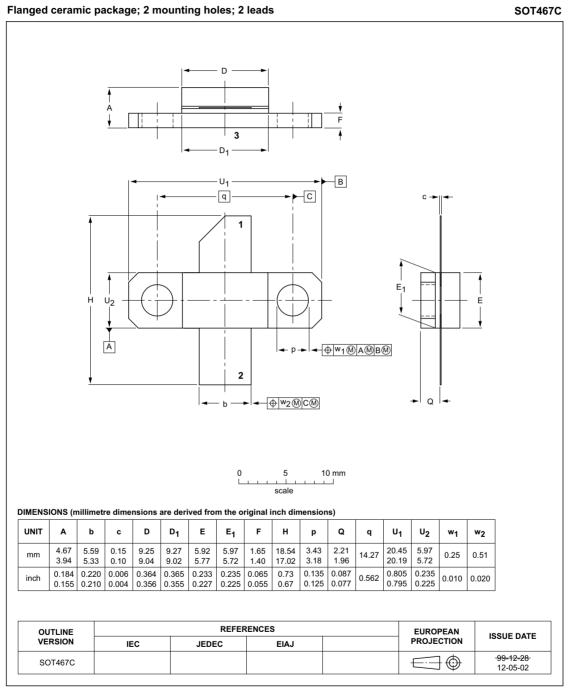


Fig 10. Package outline SOT467C

BLF981; BLF981S

Power LDMOS transistor

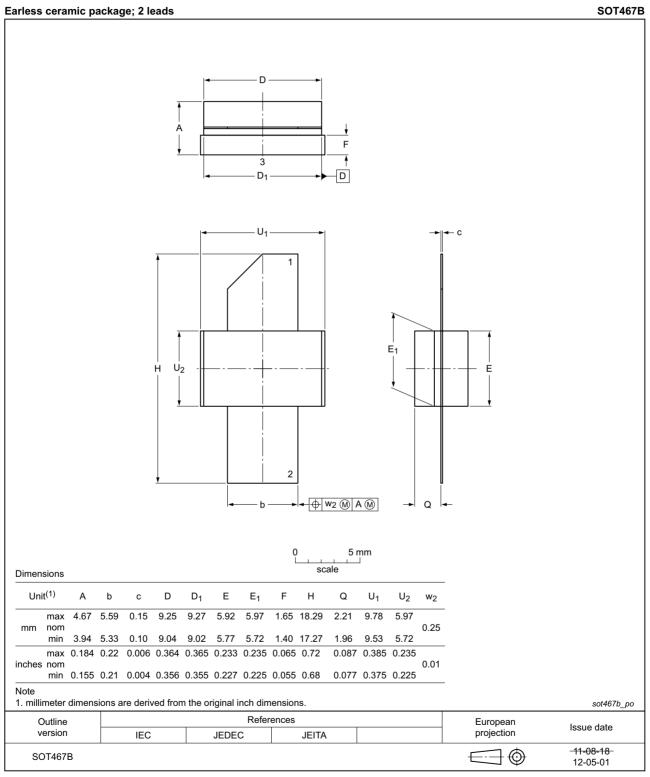


Fig 11. Package outline SOT467B

9. Handling information

CAUTION



This device is sensitive to ElectroStatic Discharge (ESD). Observe precautions for handling electrostatic sensitive devices.

Such precautions are described in the ANSI/ESD S20.20, IEC/ST 61340-5, JESD625-A or equivalent standards.

Table 10.ESD sensitivity

ESD model	Class
Charged Device Model (CDM); According to ANSI/ESDA/JEDEC standard JS-002	C2A
Human Body Model (HBM); According to ANSI/ESDA/JEDEC standard JS-001	2

10. Abbreviations

Table 11. Abbreviations				
Acronym	Description			
CW	Continuous Wave			
DVB-T	Digital Video Broadcast - Terrestrial			
ESD	ElectroStatic Discharge			
HF	High Frequency			
ISM	Industrial, Scientific, Medical			
LDMOS	Laterally Diffused Metal-Oxide Semiconductor			
MTF	Median Time to Failure			
RoHS	Restriction of Hazardous Substances			
VSWR	Voltage Standing Wave Ratio			

11. Revision history

Table 12. Revision history

Document ID	Release date	Data sheet status	Change notice	Supersedes
BLF981_BLF981S v1	20250110	Product data sheet	-	-

12. Legal information

12.1 Data sheet status

Document status ^{[1][2]}	Product status ^[3]	Definition
Objective [short] data sheet	Development	This document contains data from the objective specification for product development.
Preliminary [short] data sheet	Qualification	This document contains data from the preliminary specification.
Product [short] data sheet	Production	This document contains the product specification.

[1] Please consult the most recently issued document before initiating or completing a design.

[2] The term 'short data sheet' is explained in section "Definitions".

[3] The product status of device(s) described in this document may have changed since this document was published and may differ in case of multiple devices. The latest product status information is available on the Internet at URL http://www.ampleon.com.

12.2 Definitions

Draft — The document is a draft version only. The content is still under internal review and subject to formal approval, which may result in modifications or additions. Ampleon does not give any representations or warranties as to the accuracy or completeness of information included herein and shall have no liability for the consequences of use of such information.

Short data sheet — A short data sheet is an extract from a full data sheet with the same product type number(s) and title. A short data sheet is intended for quick reference only and should not be relied upon to contain detailed and full information. For detailed and full information see the relevant full data sheet, which is available on request via the local Ampleon sales office. In case of any inconsistency or conflict with the short data sheet, the full data sheet shall prevail.

Product specification — The information and data provided in a Product data sheet shall define the specification of the product as agreed between Ampleon and its customer, unless Ampleon and customer have explicitly agreed otherwise in writing. An agreement according to which the functions and qualities of Ampleon products exceed those described in the Product data sheet is invalid.

12.3 Disclaimers

Maturity — After the relevant product(s) have passed the Release Gate in Ampleon's release process, Ampleon will confirm the final version in writing.

Limited warranty and liability — Ampleon uses its best efforts to keep the information in this document accurate and reliable. However, Ampleon gives no representations or warranties, expressed or implied, as to the accuracy or completeness of such information and assumes no liability for the consequences of the use of such information. Ampleon is not liable for content provided by an external information source.

In no event and irrespective of the legal basis (contract, tort (including negligence) statutory liability, misrepresentation, indemnity or any other area of law) shall Ampleon be liable for any indirect, incidental, punitive, special or consequential damages (including but without limitation loss of profit or revenue, loss of use or loss of production, loss of data, cost of capital, cost of substitute goods, property damage external to the Ampleon products and any damage, expenditure or loss arising out of such damage, business interruption, costs related to the removal or replacement of any products or rework charges) or any of the foregoing suffered by any third party.

Notwithstanding any damages that customer might incur for any reason whatsoever, Ampleon's aggregate and cumulative liability towards customer for the products described herein shall be limited in accordance with the *Terms and conditions of commercial sale* of Ampleon.

Right to make changes — Ampleon reserves the right to change information including but without limitation specifications and product descriptions published in this document at any time and without notice. This document supersedes and replaces all information regarding these products supplied prior to the publication hereof.

Suitability for use — Ampleon products are not designed, authorized or warranted to be suitable for use in life support, life-critical or safety-critical systems or equipment, nor in applications where failure or malfunction of an Ampleon product can reasonably be expected to result in personal injury, death or severe property or environmental damage. Insofar as a customer or another party nevertheless uses Ampleon products unlawfully for such purposes, Ampleon and its suppliers are not liable for any damages.

Applications — Applications that are described herein for any of these products are for illustrative purposes only. Ampleon makes no representation or warranty that such applications will be suitable for the specified use without further testing or modification.

Customers are responsible for the design and operation of their applications and products using Ampleon products, and Ampleon is not liable for any assistance with applications or customer product design. It is customer's sole responsibility to determine whether the Ampleon product is suitable and fit for the customer's applications and products planned, as well as for the planned application and use of customer's third party customer(s). Customers shall provide appropriate design and operating safeguards to minimize the risks associated with their applications and products.

Ampleon is not liable related to any default, damage, costs or problem which is based on any weakness or default in the customer's applications or products, or the application or use by customer's third party customer(s). Customer is responsible for and shall do all necessary testing for the customer's applications and products using Ampleon products in order to avoid a default of the applications and the products or of the application or use by customer's third party customer's third party customer's third party customer's applications.

Limiting values — Stress above one or more limiting values (as defined in the Absolute Maximum Ratings System of IEC 60134) will cause permanent damage to the device. Limiting values are stress ratings only and (proper) operation of the device at these or any other conditions above those given in the Recommended operating conditions section (if present) or the Characteristics sections of this document is not guaranteed. Constant or repeated exposure to limiting values will permanently and irreversibly affect the quality and reliability of the device.

Terms and conditions of commercial sale — Ampleon products are sold subject to the general terms and conditions of commercial sale, as published at http://www.ampleon.com/terms, unless otherwise agreed in a valid written individual agreement. In the event of signing an individual agreement the terms and conditions of the respective agreement shall apply. Ampleon hereby expressly objects to and rejects the validity of customer's terms and conditions regarding the purchase of Ampleon products by customer.

No offer to sell or license — Nothing in this document may be interpreted or construed as an offer to sell products that is open for acceptance or the grant, conveyance or implication of any license under any copyrights, patents or other industrial or intellectual property rights.

Export control — This document as well as the item(s) described herein may be subject to export control regulations. Export might require a prior authorization from competent authorities.

Non-automotive qualified products — Unless this data sheet expressly states that this specific Ampleon product is automotive qualified, the product is not suitable for automotive use. It is neither qualified nor tested in accordance with automotive testing or application requirements. Ampleon is not liable for inclusion and/or use of non-automotive qualified products in automotive equipment or applications.

In the event that customer breaches this and uses the products for design and use in automotive applications in accordance with automotive specifications and standards, (a) Ampleon gives no warranty, representation or other guarantees of any kind with respect to such automotive applications, use and specifications, and (b) such use is solely and exclusively at customer's own risk, and (c) customer fully indemnifies Ampleon against any and all liability, damages or failed product claims, including against third parties, arising out of customer's design and use of the product for automotive applications.

13. Contact information

For more information, please visit: http://www.ampleon.com

For sales office addresses, please visit: http://www.ampleon.com/sales

Translations — A non-English (translated) version of a document is for reference only. The English version shall prevail in case of any discrepancy between the translated and English versions.

12.4 Licenses

ICs with DVB-T or DVB-T2 functionality

Use of this product in any manner that complies with the DVB-T or the DVB-T2 standard may require licenses under applicable patents of the DVB-T respectively the DVB-T2 patent portfolio, which license is available from Sisvel S.p.A., Via Sestriere 100, 10060 None (TO), Italy, and under applicable patents of other parties.

12.5 Trademarks

Notice: All referenced brands, product names, service names and trademarks are the property of their respective owners.

14. Contents

1	Product profile
1.1	General description 1
1.2	Features and benefits 1
1.3	Applications 1
2	Pinning information 2
3	Ordering information 2
4	Limiting values 2
5	Thermal characteristics 3
6	Characteristics 3
7	Test information 4
7.1	Ruggedness in class-AB operation 4
7.2	Test circuit 5
7.3	Graphical data 7
7.3.1	Pulsed CW performance measured in production
	RF test circuit
7.3.2	CW performance measured in production RF test circuit
8	Package outline 10
9	Handling information
10	Abbreviations
11	Revision history 12
12	Legal information
12.1	Data sheet status 13
12.2	Definitions
12.3	Disclaimers
12.4	Licenses
12.5	Trademarks 14
13	Contact information 14
14	Contents 15

Please be aware that important notices concerning this document and the product(s) described herein, have been included in section 'Legal information'.

© Ampleon Netherlands B.V. 2025.

All rights reserved.

For more information, please visit: http://www.ampleon.com For sales office addresses, please visit: http://www.ampleon.com/sales

Date of release: 10 January 2025 Document identifier: BLF981_BLF981S